
ADIABATIC CHART




ADIABATIC CHART
WBAN 918
-90°
-80°
-70°
-60°
-50°
-40°
-30°



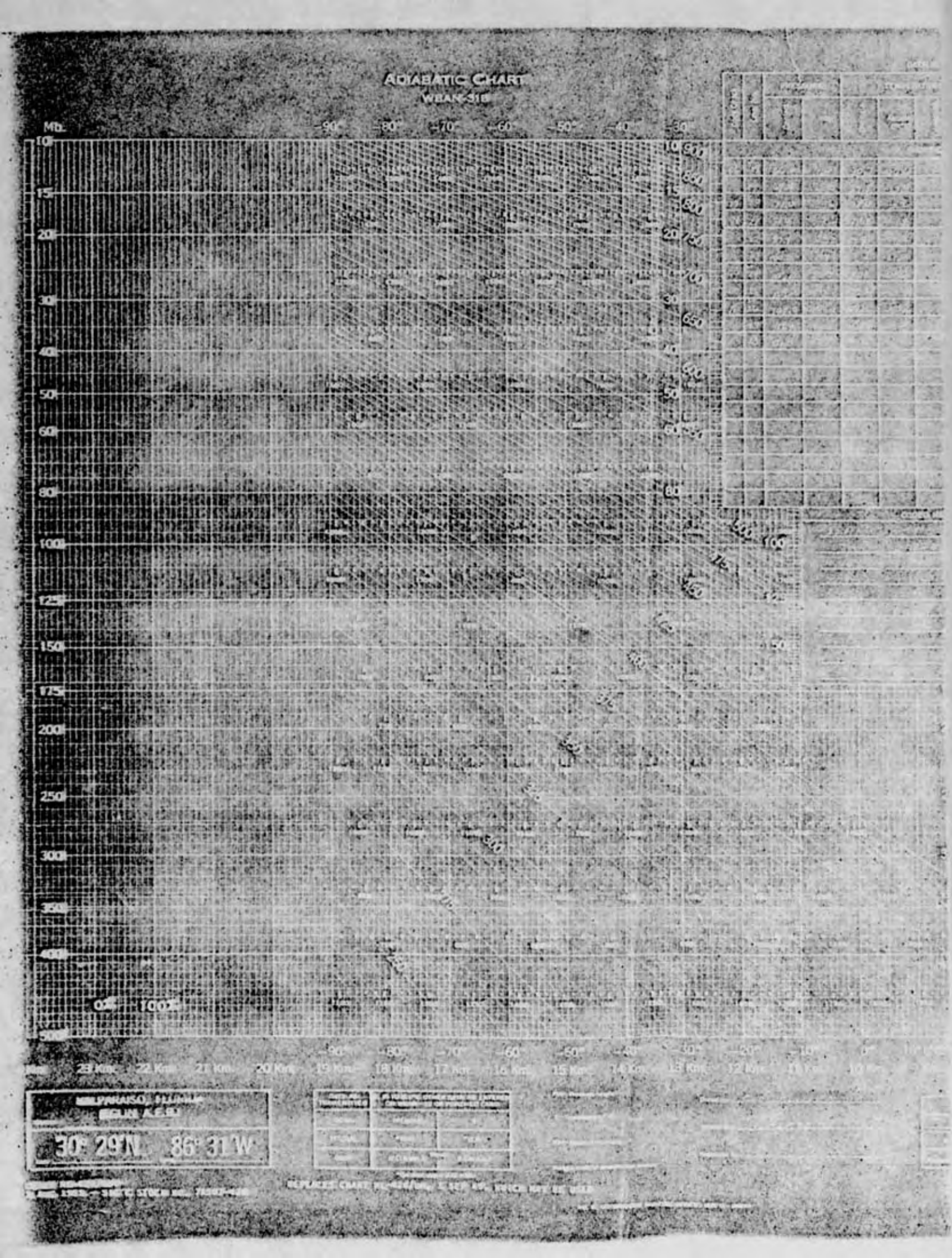
ADIABATIC CHART
WBAN-31B
Mb.
-90°
-80°
-70°
-60°
-50°
-40°
-30°
10
15
20
30
40
50
60
80
100
125
150
175
200
250
300
350
400
500
0%
100%
23 Km
22 Km
21 Km
20 Km
19 Km
18 Km
17 Km
16 Km
15 Km
14 Km
13 Km
12 Km
11 Km
10 Km
30° 29'N
86° 31'W




ADIABATIC CHART
-90°
-80°
-70°
-60°
-50°
-40°
-30°



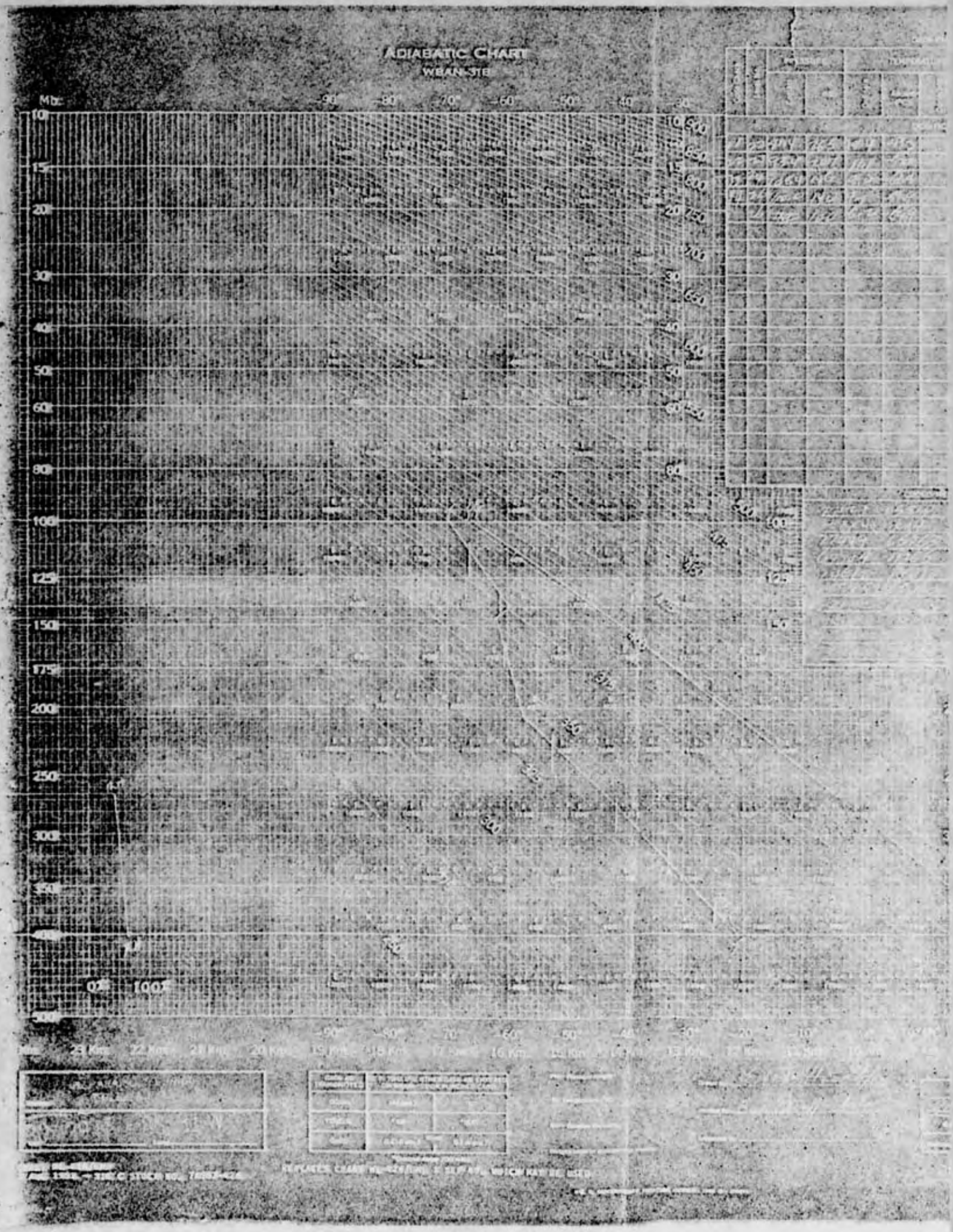
ADIABATIC CHART
WBAN-31B
Mb.
-90°
-80°
-70°
-60°
-50°
-40°
-30°
10
15
20
30
40
50
60
80
100
125
150
175
200
250
300
350
400
500
0%
100%
23 Km
22 Km
21 Km
20 Km
19 Km
18 Km
17 Km
16 Km
15 Km
14 Km
13 Km
12 Km
11 Km
10 Km
-90°
-80°
-70°
-60°
-50°
-40°
-30°
-20°
-10°




30°29'N
36°3'W



30°29'N 88°31'W






CODED MESSAGE FOR TRANSMISSION
PUNCHED CARD No. 8
REMARKS
LEGEND FOR CONSTANT PRESSURE
LEGEND FOR PLOTTED CURVES
PUNCHED CARD No. 2
PUNCHED CARD No. 1
GATE AND RELEASE TIME
GROSS AND NEATED
600
640
680
720
760
800
840
880
920
960
1000
1040